Building and Sustaining Best Occupational Road Safety Practices

December 13, 2018

British Columbia Municipal Safety Association



Mike Roberts Executive Director





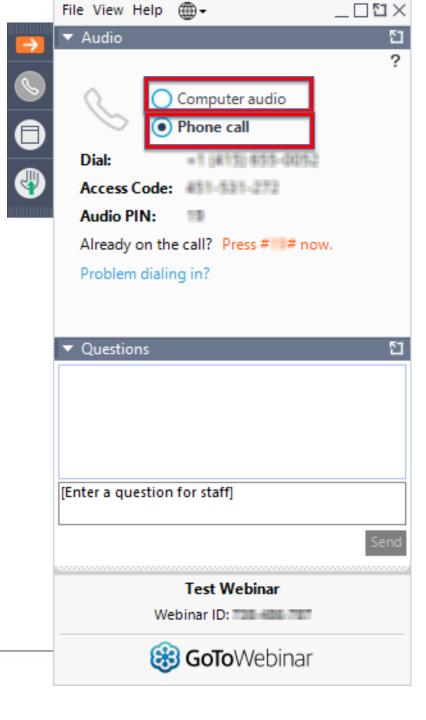
The vision of the British Columbia Municipal Safety Association is to be the health and safety resource of choice.

Audio Instructions

Select "Computer audio" to use your computer's sound

OR

Select "Phone call" to dial in



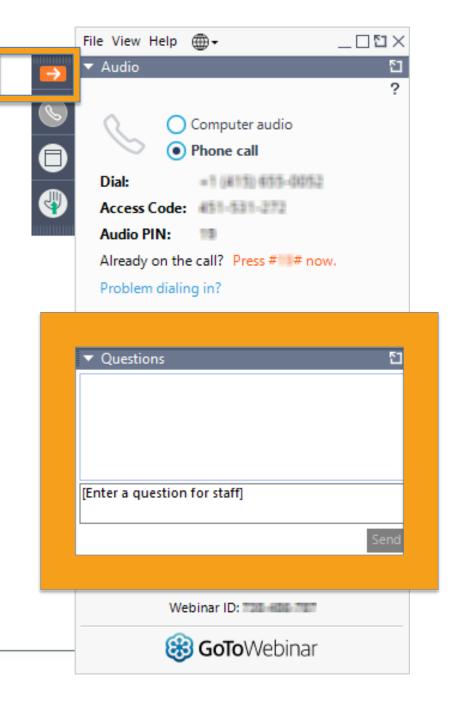


Asking questions

Click on "Questions" to expand the Questions pane

THEN

Type your question to the moderator





Introducing today's presenters



Angelina Robinson
Road Safety At Work
Client Relationship
Manager



Rick Walters
Road Safety At Work
Fleet Strategy
Manager



Overview

- 1. Why road safety matters
- 2. Best road safety practices
- 3. Importance of a strong road safety culture
- 4. How to strengthen your road safety culture
- 5. Questions and discussion



Why road safety matters

Motor vehicle incidents are the leading cause of traumatic workplace fatalities in BC.



Why road safety matters

work-related crash fatalities

34% of traumatic workplace fatalities

1,370 WorkSafeBC crash-related claims

100,000 lost work days

Based on WorkSafeBC data 2013 - 2017



Crash claims last longer and cost more

	All Claims	MVI Claims	Ratio
Claim costs	\$ 19,500	\$ 46,000	236%
Duration	55 days	81 days	147%

Increasing total costs of claims

2010: \$44 million 2017: \$58 million

32% increase



Higher direct and indirect costs

Crash response

Penalties

Vehicle repairs

Insurance premiums

Property damage

- Lost productivity
- Replacement worker(s)
- Environmental harm

Employee morale

Loss of reputation

Investigation

And more



Why best practices make sense

- Prevent crashes and harm to employees
- ✓ Avoid losses, minimize costs
- Address duty to ensure safety of employees
- Contribute to a solid reputation and a sustainable bottom line



What are best road safety practices?

- Strategies and outcomes rather than recipes or prescriptions
- Evolve with the journeys, drivers, vehicles
- Vary depending on driving circumstances

.... the practices that work best to keep

your employees

safe when they drive for work.

Three reputable references

- International Standards Organization
 ISO 39001 Road Traffic Safety Management
 Systems
- 2. American National Standards Institute
 ANSI Z15.1 2017 Safe Practices for Motor Vehicle
 Operations
- 3. Canadian Standards Association
 CSA Z1001-13 Occupational Health and Safety
 Training



The 10 Essentials of Road Safety



1. Know your responsibilities

- Workers Compensation Act, Occupational Health and Safety Regulation
- Motor Vehicle Act, Passenger Transportation Act, Commercial Transport Act and associated Regulations
- Similarities between legal requirements and best practices
- Resources and guidance at <u>roadsafetyatwork.ca</u>



2. Establish management commitment

To succeed, management must:

- Model the safe behaviours they want employees to adopt
- Facilitate a strong safety culture
- Provide strong leadership



3. Engage employees

- Capitalize on employee experience
- Involve them in building practices
- Listen for ideas, suggestions and solutions
- Provide opportunities to be involved
- Communicate openly and regularly



4. Identify hazards and assess risks

- Know the driving hazards employees face
- Understand which ones pose greatest risks
- Set priorities for action based on risk assessment
- Build measures that minimize exposure and reduce associated risks

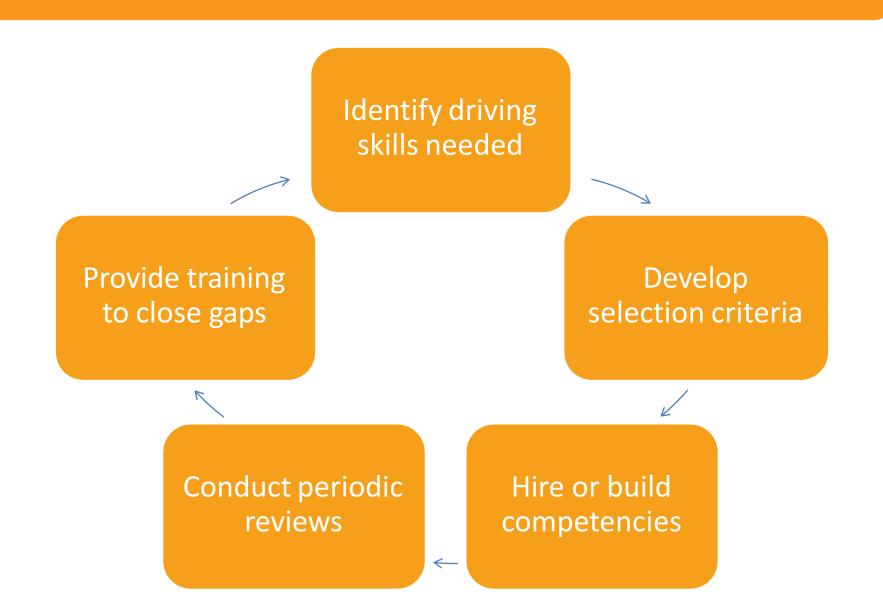


5. Develop policies and procedures

- The heart of best practices
- Policies guide decisions and actions
- Procedures more detailed explanations or instructions
- Excellent opportunities to engage employees!



6. Establish driver selection & review process



7. Adopt rigorous vehicle selection, inspection and maintenance processes

- Ensure vehicles are fit for purpose
- Also applies to employee-owned vehicles
- Regular pre-shift inspections
- Maintain as per manufacturer recommendations



8. Adopt an incident-management process

- Establish what happened and understand WHY
- Identify gaps in safety system, and fix them



Incident investigations are best way to understand WHY the incident occurred, identify gaps and find ways to prevent future incidents.



9. Determine how to monitor and administer program

- Use framework or system to plan, implement and track practices – and success
- Use same framework as rest of safety program
- Or, consider new Road Safety Plan Template



10. Regularly review and improve

- Conduct annual reviews to evaluate results, analyze outcomes and adjust the plan
- Include road safety issues in safety committee and tailgate meetings
- Focus on continuous improvement




Putting it all together





Questions?





Your safety culture is

the foundation

of your best practices.

Safety culture is:

... the ways that safety issues are addressed in a workplace. It reflects the attitudes, beliefs, perceptions and values that employees share relative to safety.





Strong safety culture

drives

strong safety performance.

Does your safety culture measure up?

Road Safety Snapshot





Set the goalposts





Set the goalposts









Talk the talk

Managers must talk about road safety at:

- Walk-arounds
- Ride-alongs
- Tailgate meetings
- Lunch room chat
- Newsletter, emails





Activate supervisors

Supervisors have pivotal roles:

- Daily interactions with crew
- Ingenuity to make practices work
- Two-way information conduits



Leadership figures – walk the walk



Motivate leaders

 Clear understanding of expectations

 Include road safety in annual deliverables



Hold leaders accountable for performance



Engage employees

- Encourage participation from "ground, up"
- Draft policies and procedures
- Involve in
 - risk assessments
 - ✓ safety committee
 - projects
 - ✓ lunch and learns
- Share the workload



Encourage safety champions





Communicate



- Explain and discuss practices with employees
- Use variety of methods
- Connect with employees
- Involve customers, clients, family
- Be consistent
- Reinforce and refresh




Start where you stand





Questions and Discussion



Contact us with your questions

arobinson@roadsafetyatwork.ca

rwalters@roadsafetyatwork.ca

mroberts@bcmsa.ca





Visit our websites for more tools and resources

roadsafetyatwork.ca

www.bcmsa.ca/





Thank You!

See next slide for a list of links to resources mentioned in this webinar

Follow Us On











Links to various resources mentioned in this webinar

Legal responsibilities

Know your responsibilities

Safety commitment

Get Management Commitment

Communication

<u>Communicate</u>
<u>Tailgate meeting guides</u>

Identify related hazards and assess risks

Hazard ID and Risk Assessment online tool
Online course
Tool Kit

Policies and safe work procedures

Building Strong Policies Tool Kit
Safe Work Procedures Tool Kit
Building Effective Procedures online course

Driver criteria and review process

<u>Driver Qualifications Tool Kit</u>
<u>ICBC Driver Licensing web page</u>
ICBC Get Your Driving Records Online

Vehicle

Vehicle selection example policy Vehicle Inspection web pages Vehicle Maintenance web pages

Incident investigations

Be Ready to Act
Conducting MVI Investigations
Investigating Motor Vehicle Crashes new online
course

Road safety program

Build Your Road Safety Plan
Supervision
Analyze and Evaluate Outcomes
Road Safety Snapshot
Know The 10 Essentials

Note: Links have not been updated since this webinar was presented